
Cape Town Day By Day: A Comprehensive Guide to the Mother City

Cape Town is a vibrant and diverse city with something to offer everyone. From its stunning natural beauty to its rich history and culture, there's no shortage of things to see and do. If you're planning a trip to Cape Town, this day-by-day guide will help you make the most of your time in the Mother City.



Cape Town Day by Day by Kieran Scott

the the the triangle of 5 to the triangle of 5 to



Day 1: Arrival in Cape Town

On your first day in Cape Town, you'll likely arrive at Cape Town International Airport (CPT). From the airport, you can take a taxi or Uber into the city center. Once you've checked into your hotel, you can start exploring the city.

One of the best ways to get your bearings in Cape Town is to take a walk or bike ride along the V&A Waterfront. This bustling waterfront area is home to shops, restaurants, and attractions, including the Two Oceans Aquarium

and the Cape Town Stadium. You can also take a ferry to Robben Island, where Nelson Mandela was imprisoned for 18 years.

In the evening, you can enjoy dinner at one of Cape Town's many excellent restaurants. For a truly South African experience, try a traditional braai (barbecue). You can also find a variety of international cuisine, from Italian to Japanese.

Day 2: Table Mountain and Kirstenbosch Botanical Gardens

On your second day in Cape Town, you can take a cable car up Table Mountain, one of the city's most iconic landmarks. From the top of the mountain, you'll have stunning views of the city, the surrounding mountains, and the Atlantic Ocean. You can also hike to the top of Table Mountain, but this is a challenging hike that takes several hours.

After your hike, you can visit the Kirstenbosch Botanical Gardens, which are home to a wide variety of plants from all over the world. The gardens are a great place to relax and enjoy the beauty of nature.

In the evening, you can take a sunset cruise from the V&A Waterfront. This is a great way to see the city from a different perspective. You can also enjoy a romantic dinner on the water.

Day 3: Cape Point and the Cape of Good Hope

On your third day in Cape Town, you can take a day trip to Cape Point and the Cape of Good Hope. Cape Point is the most southwestern point of Africa, and it's a popular tourist destination for its stunning scenery. You can take a hike to the lighthouse at Cape Point, or you can simply relax on the beach and enjoy the views.

The Cape of Good Hope is located a few kilometers south of Cape Point. It's a rocky headland that was once thought to be the southernmost point of Africa. Today, it's a popular tourist destination for its historical significance and its beautiful scenery.

In the evening, you can return to Cape Town and enjoy dinner at one of the city's many excellent restaurants. You can also find a variety of live music venues in Cape Town, where you can enjoy everything from jazz to rock.

Day 4: The Winelands

On your fourth day in Cape Town, you can take a day trip to the Winelands. The Winelands are a region of South Africa that is known for its vineyards and wineries. You can visit a variety of wineries and sample the local wines. You can also enjoy a meal at one of the many restaurants in the Winelands.

In the evening, you can return to Cape Town and enjoy dinner at one of the city's many excellent restaurants. You can also find a variety of live music venues in Cape Town, where you can enjoy everything from jazz to rock.


Day 5: Departure from Cape Town

On your fifth and final day in Cape Town, you can do some last-minute shopping or sightseeing before your flight home. You can also visit one of the city's many museums, such as the South African Museum or the District Six Museum.

Cape Town is a city that has something to offer everyone. Whether you're interested in history, culture, nature, or food, you're sure to find something

to love in the Mother City. This day-by-day guide will help you make the most of your time in Cape Town.





Cape Town Day by Day by Kieran Scott

★ ★ ★ ★ 5 out of 5
Language : English


File size : 20288 KB
Text-to-Speech : Enabled
Screen Reader : Supported
Enhanced typesetting : Enabled
Word Wise : Enabled
Print length : 485 pages





The Rock Monsters Guide to Drums: The Essential Guide for Aspiring Drummers

If you're passionate about drumming and want to take your skills to the next level, The Rock Monsters Guide to Drums is the ultimate resource for...



The United Nations Renaissance: A New Era of Global Cooperation

The United Nations was founded in 1945 in the aftermath of World War II. Its mission was to prevent future wars and to promote peace, security, and human rights around the...